### **Product Data**





# DeviceNet and CANopen expansion modules for MAC motors

The modular construction of JVL's MAC50-141 and MAC800 series of integrated MAC motors makes them particularly well suited for a large number of fieldbus applications. The Devicenet module and the CANopen module are described in this product data sheet. The series also includes a Profibus module. New modules are under development, including for example modules for USB, Ethernet, Bluetooth and Zigbee wireless communication.

The AC-servo motor, encoder, amplifier, positional controller and network module are all built into the motor. The only connections required are a supply voltage and the network cables. A double-supply facility is available in order to ensure that position and parameters are maintained intact for example during an emergency stop. Via Devicenet and CANopen it is possible to access all of the MAC motor's registers.

The Devicenet module (MAC00-FD4) and the CANopen module (MAC00-FC4) are supplied with M12 connectors (IP67) with watertight connection for use in harsh industrial environments.

Modules with other types of connector can be developed to suit customer requirements.

Both modules offer the following features:

- Position, torque, and velocity control
- 4 I/O for version with M12 con-



nector. 6 inputs and 2 outputs for version with cable glands. All 24V PNP and with opto-couplers.

- I/O can be used for end-of-travel limits and high-speed start/stop
- Hardware and software adjustment of baud rate and address
- Galvanically insulated I/O and network connections
- A selection of standard commands are addressable.

#### Devicenet Module FD4

The MAC00-FD4 module for the integrated servo motors enables the MAC motors to be used on Devicenet. The device hhhhh standard method for controlling position when motion control is used on Devicenet. At no additional cost, the EDS files, function blocks and program examples for the most commonly used Devicenet PLC's from Omron and Allen Bradley/Rockwell can be downloaded from www.jvl.dk. The function blocks are fully documented so they can be readily adapted for use with other PLC types.

#### CANopen Module MAC00-FC4

The MACOO-FC4 module for the integrated servo motors enables the MAC motors to be used on a CANopen or CANbus network. See more on www. can-cia.org.

The CAN module features:

- CANbus/CANopen DS 301 V3.0
- CANopen DSP 402 V2.0
- Baud rates from 10 to 1000kbit

ELECTROMATE

LD0061-05GB

Date: 22-04-10



#### Devicenet

DeviceNet is a proven, stable network technology designed to meet the performance and reliability requirements of the industrial environment. DeviceNet uses CAN (Controller Area Network) for its data link layer, and CIP™ (Common Industrial Protocol) for the upper-layers of the network, DeviceNet is an open standard managed by ODVA (see www.odva.org) and accepted by international standards bodies around the world. DeviceNet is supported by vendors around the world and is the most used network for Allen Bradley/Rockwell and Omron PLC DeviceNet is a digital, multi-drop network that connects and serves as a communication network between industrial controllers and I/O devices. Each device and/or controller is a node on the network. DeviceNet is a producer-consumer network that supports multiple communication hierarchies and message prioritization. DeviceNet systems can be configured to operate in a master-slave or a distributed control architecture using peer-to-peer communication. DeviceNet systems offer a single point of connection for configuration and control by supporting both I/O and explicit messaging. DeviceNet also has the unique feature of having power on the network. This allows devices with limited power requirements to be powered directly from the network, reducing connection points and physical size.

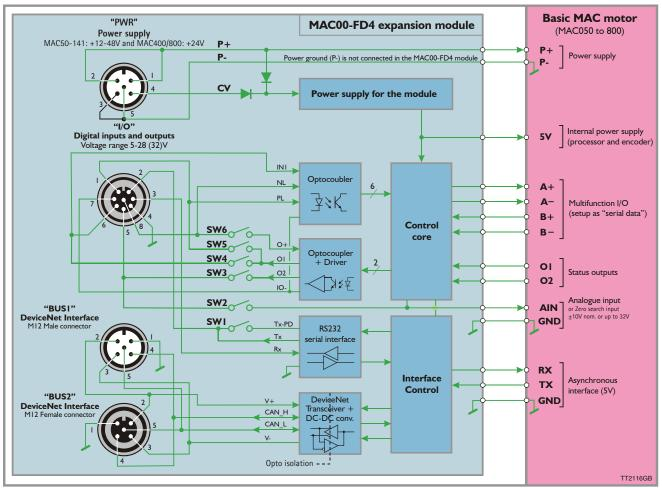
#### **Comparison Chart**

	DEVICENET	CANOPEN	CANBUS			
Nodes	Up to 64 Nodes	Up to 128	Extended frame up to 2 <sup>29</sup>			
Network Length	Selectable end-to-end network distance varies with speed	Selectable end-to-end network distance varies with speed:	Selectable end-to-end network distance varies with speed:			
	125 Kbs 500 m (1,640 ft)	10Kbs 5000m(16404ft.) 125Kbs 500m(1640ft.)	10Kbs 5000m(16404ft.) 125Kbs 500m(1640ft.)			
	250 Kbs 250 m (820 ft)	20Kbs 2500m(8202ft.) 250Kbs 250m(820ft.)	20Kbs 2500m(8202ft.) 250Kbs 250m(820ft.)			
	500 Kbs 100 m (328 ft)	50Kbs 1000m(3280ft.) 500Kbs 100m(328ft)	50Kbs 1000m(3280ft.) 500Kbs 100m(328ft)			
		100Kbs 700m(2996ft) 1000Kbs 30m(98.4ft.)	100Kbs 700m(2996ft) 1000Kbs 30m(98.4ft.)			
Data Packets	0-8 bytes	0-8 bytes	0-8 bytes			
Bus Topology	Linear (trunkline/dropline); power and signal on the same network cable	Linear (trunkline/dropline); power and signal on the same network cable	Linear (trunkline/dropline); power and signal on the same network cable			
Bus Addressing	Peer-to-Peer with Multi-Cast (one- to-many); Multi-Master and Master/ Slave special case; polled or change- of-state (exception-based)	Master/Slave Producer/Consumer	None			

#### **Motor Connector Description**

		Connector	1	2	3	4	5	6	7	8
BUS1	CANopen	M12 Male 5pin	CAN_SHLD	CAN_V+	CAN_GND	CAN_H	CAN_L			
(Bus in)	DeviceNet	20 01	Drain	V+	V-	CAN_H	CAN_L			
	Cable Color code	3 • 5 3 • 4	bare	red	black	white	blue			
BUS2	CANopen	M12 Female 5pin	CAN_SHLD	CAN_V+	CAN_GND	CAN_H	CAN_L			
(Bus out)	DeviceNet		Drain	V+	V-	CAN_H	CANL			
	Cable Color code	40 03 T01164	bare	red	black	white	blue			
PWR (Power supply)	CANopen DeviceNet	M12 Male 5 pin	P+ (12- 48VDC)	P+ (12- 48VDC)	P- (GND)	CV Control voltage	P- (GND)			
	Cable Color code	5 3 4 1	Brown	White	Blue	Black	Grey			
I/O	CANopen DeviceNet	M12 Female 8 pin	IOC. PL or O1	Tx (RS232)	Rx (RS232)	GND (RS232)	IOA. AIN or O2	IOB. IN1 or O1	10-	IOD. NL or O+
	Cable Color code		White	Brown	Green	Yellow	Grey	Pink		Red

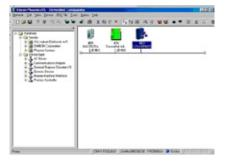





Block diagram of MAC00-FD4 with MAC motor

## Easy start with sample code for Omron and Allen Bradley PLC

At no additional cost, the Expansion Module is supplied with EDS files, function blocks and program examples for the most commonly used Devicenet PLC's from Omron (CJ1) and Allen Bradley platform (SLC500 and Logix). The function blocks are fully documented so they can be readily adapted for use with other PLC types.





#### Easy installation with M12 connector

JVL MACmotor expansion board MAC00-FD4 and FC4 use a standard M12 connector with 5 and 8 pin. To ease installation there is one connector for BUS In and one for BUS Out.

#### I/O possibilities

The expansion boards are equipped with 6 inputs and 2 outputs, all galvanically isolated. Because of the limited number of pins in the M12 connector only some of the I/O's are available in the connector. With an internal dipswitch it is possible to select between O1, O2, AIN, INI, NL, PL, IO- and IO+ on 4 of the pins. Contact JVL if other configurations are required. For OEM use, a solution with cable glands or customer specified connector with all I/O's supported can be delivered.

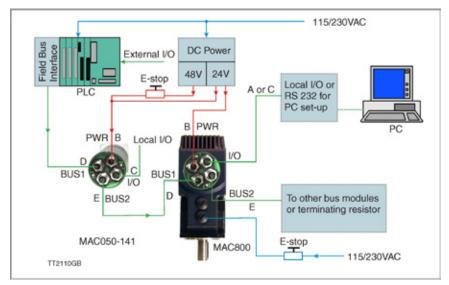
Toll Free Phone (877) SERV098 Toll Free Fax (877) SERV098 www.electromate.com sales@electromate.com



#### Cables and accessories

Cable and accessory	Description M12 IP67 (Standard cable with shield)	Connector	Type code	Picture
А	RS232 programming cable	I/O	RS232-M12-1-5-8	
В	Power cable	PWR	WI1000-M12F5VxxN	- 3/
С	IO cable	I/O	WI1000-M12M8VxxN	
D	BUS1 cable.	BUS1	WI1006-M12F5SxxR	
E	BUS2 cable.	BUS2	WI1006-M12M5SxxR	
F	Protection cap for M12 male	BUS1 or PWR	WI1000-M12MCAP1	
G	Protection cap for M12 female	BUS2 or I/O	WI1000-M12FCAP1	
Н	Connector 5 pin female straight solder terminals	BUS1 or PWR	WI1008-M12F5SS1	
I	Connector 5 pin male straight solder terminals	BUS2	WI1008-M12M5SS1	

xx indicates cable length 05 or 20 meters (flying leads)



#### Two MAC motors in a network

### **Technical specifications**

Absolute maximum rating

Description	Min	Тур	Max	Absolute Max	Unit
CV Current@ 24VDC*		250	400		mA
Voltage O+	10		30	32	VDC
Voltage P+	12		48	50	VDC
Control Voltage CV	12		48	50	VDC
Input IN1-4, NL,PL	4,5		28	32	VDC
Input Impedance		5.6			kOhms
Input current @24V		4.3			mA
Analoque input **	-10		10	32	VDC
Output 01, 02	0		30	32	VDC
Output current 01,02			25		mA

\* Only expansion module. Remember to add the current for the basic motor

\*\* Resolution 11bit+sign for MAC800 and 9bit+sign for MAC050-MAC141



#### **CANopen Features**

Features	Contacts			
NMT	Slave			
Error control	Node guarding, Heartbeat			
Node ID	Hardware switch, Software switch			
No. of PDO	10 Rx, 11Tx			
PDO modes	Event-triggered, Time-triggered, Remotely-requested, Sync (cyclic), Sync (acyclic)			
PDO linking	Yes			
PDO map- ping	Static			
No. of SDO	1 Server, 1 Client			
Emergency message	Yes			
Supported application layer	CiA DS 301 V 3.0 CiA DS 301 V 4.02			
Supported Frameworks	None			
Supported profiles	CiA DSP 402 V 2.0			

#### Protection

The Modules are supplied with M12 connectors (IP67) with watertight connection for use in industrial environments. Modules with other types of connector can be developed to suit customer requirements.



JVL Industri Elektronik A/S Blokken 42 DK-3460 Birkerød, Denmark Tel: +45 4582 4440 Fax: +45 4582 5550 E-mail: jvl@jvl.dk www.jvl.dk

Sold & Serviced By: CONTENDED FOR (877) SERV098 Toll Free Phone (877) SERV099 www.electromate.com sales@electromate.com